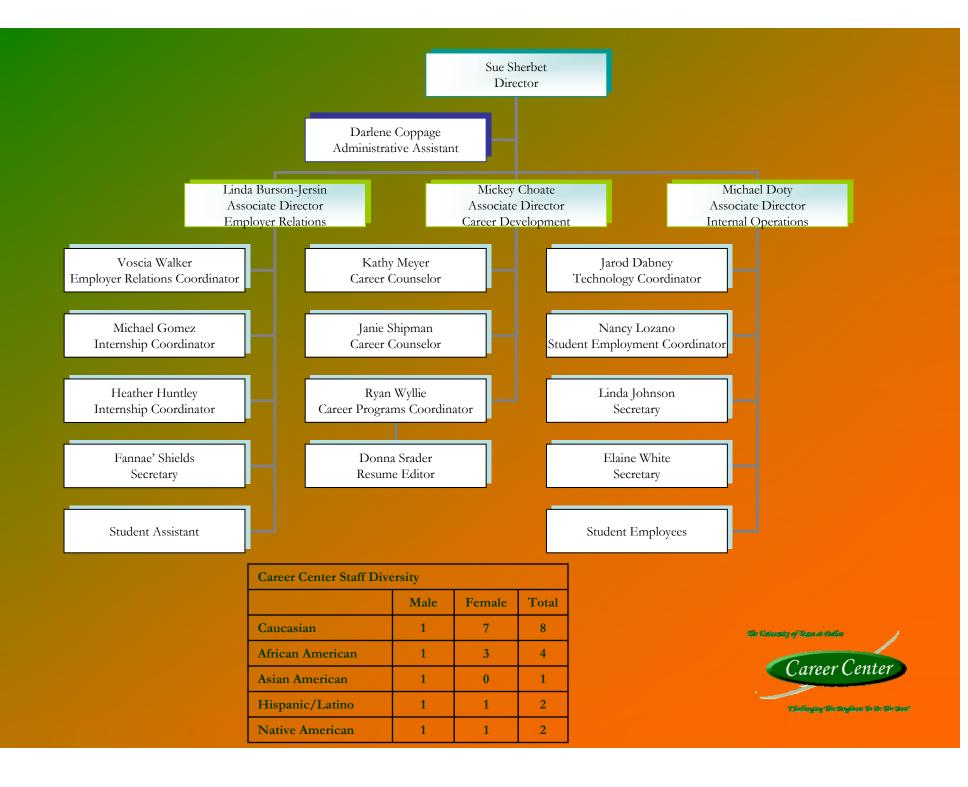
Budget Hearing Presentation March, 2005



"Challenging The Brightest To De The Best"



FY2004 Highlights

- Hired an Associate Director for Employer Relations
- Increased employer partnerships (Southwest Imaging, EPA, Homeland Security, Sabre, Raytheon, et al.)
- **Student Employment Program changes, including the implementation** of three programs: EASE, JLD, and FWSCS
- The School of Management approved a Career Decision Making Course to be coordinated by the Career Center
- The School of General Studies released oversight of the Cooperative Education class to the Career Center
- Expanded Career Center Library resources and partnered with the Main Library to include all volumes in their searchable database

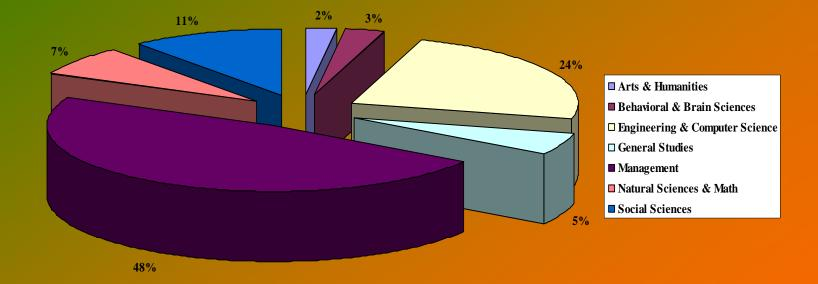


A Few Highlights Of Student Activity

Activity/Service	FY2004	FY2003	% Changed
Career Seminars	1,211	1,131	+ 7.0%
Class/Group Presentations	4,383	4,273	+ 2.5%
Career Decision Course Contact Hours	1,464	366	+ 300%
Resume Critiques	2,895	2,724	+ 6.3%
Counseling/Advising Appointments & Consults	2,239	1,619	+ 38.3%
Internship Appointments & Consults	1,403	783	+ 79.2%
Student Employment Registrations	1,114	856	+ 30.1%



FY2004 Student Activity by School



School	FY2004	FY2003	%Changed
Arts & Humanities	152	135	+ 12.6%
Behavioral & Brain Sciences	211	203	+ 3.9%
Engineering & Computer Science	1723	1765	- 2.4%
General Studies	381	243	+ 56.8%
Management	3442	2694	+ 27.8%
Natural Sciences & Math	519	435	+ 19.3%
Social Sciences	788	285	+ 176.5%
Total Student Activity	7216	5760	+ 25.3%



Part-time Student Employment

	Registered		Hired	
On-Campus Student Employment Activity	FY2004	FY2003	FY2004	FY2003
Work-Study Students Registered with Student Employment	571	183	154	67
Non-Work-Study Students Registered with Student Employment	543	673	454	317
Total Number of Student Employment Registrants & Hires	1114	856	608	384
	# of Jobs		# of Employers	
On- & Off-Campus Student Worker Job Listings	FY2004	FY2003	FY2004	FY2003
On-Campus Non-Work-Study Hourly Jobs Listed	51	28	38	36
On-Campus Work-Study Hourly Jobs Listed	79	69	25	21
Off-Campus Part-time Jobs Listed	460	256	278	209
EASE Jobs Listed	42	NA	13	NA
Total Part-time Student Jobs Listed With Career Center	632	353	354	266

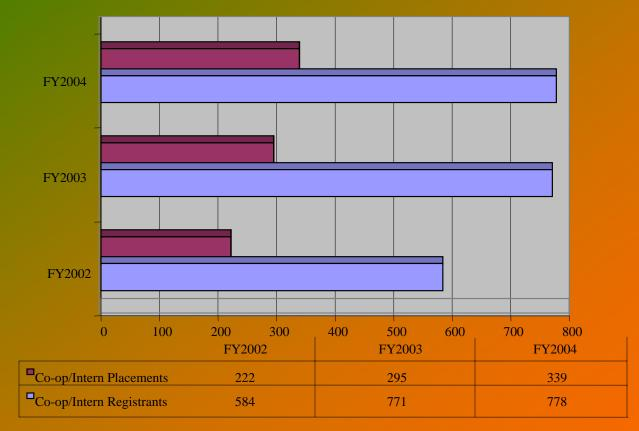
2004 Student Employees Of The Year

Barbara Kasekende (Winner) Darrell Rowden Natalia Albright Stephen Hansen Archana Janakiraman 17 Employers also hosted 49 Recruiting Tables in the Student Union during the year

A total of 96 students participated in the Student Employment Appreciation Reception to honor these recipients



Internship/Cooperative Education Program



[Includes all schools except the School of Engineering and Computer Science (ECS)]



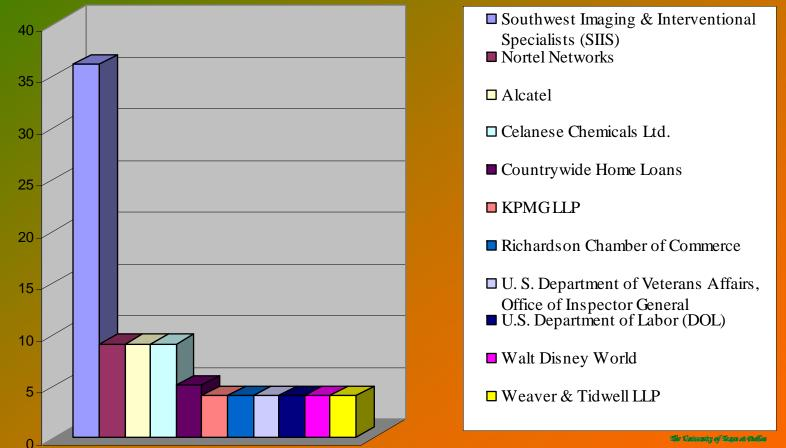
Internship/Cooperative Education Program

	Undergraduate Registran	ıts	Undergraduate Placements	
	FY2004	FY2003	FY2004	FY2003
Arts & Humanities	13	11	2	4
Behavioral & Brain Sciences	15	17	5	9
General Studies	12	17	5	7
Management	226	216	67	70
Natural Sciences & Math	71	58	43	34
Social Sciences	70	34	34	13
	407	353	156	137
	Graduate Registrants		Graduate Placements	
	Graduate Registrants		Graduate Placements	
	Graduate Registrants FY2004	FY2003	Graduate Placements FY2004	FY2003
Arts & Humanities		FY2003 8		FY2003
Arts & Humanities Behavioral & Brain Sciences				
	FY2004	8	FY2004	4
Behavioral & Brain Sciences	FY2004 1 8	8 47	FY2004 1 5	4
Behavioral & Brain Sciences General Studies	FY2004 1 8 9	8 47 2	FY2004 1 5 4	4 3 0
Behavioral & Brain SciencesGeneral StudiesManagement	FY2004 1 1 8 9 295	8 47 2 333	FY2004 1 5 4 135	4 3 0 133

Includes all schools except ECS

Ser Kennedy of Sean & Station Career Center

FY2004 Top Internship Organizations



Includes all schools except ECS

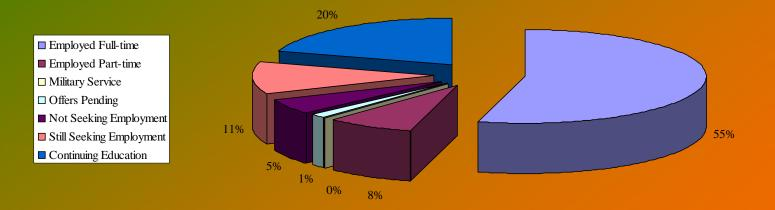
Career Center

A Few Highlights Of Employer Activity

Employer Activity	FY2004	FY2003	% Changed
New Full-time Jobs Posted	1,929	1,283	+ 50.3%
New On-campus Jobs Posted	172	97	+ 77.3%
New Off-campus Part-time Jobs Posted	460	257	+ 78.9%
New Internships Posted	462	457	+ 1.1%
Employers Receiving Applications	858	789	+ 8.7%
Employers Attending Career Fairs	95	87	+ 9.2%
Employers Interviewing On-campus	40	23	+ 73.9%




Graduate Follow-up Survey Responses FY2004 (Undergraduate Degrees)



	FY2003	FY2004
Total Undergraduate Responses	508	530
% Undergraduates Employed	50.00%	55.66%
% Undergraduates Continuing Education	15.55%	20.38%
% Undergraduates Still Seeking Employment	24.41%	11.13%
% Undergraduates Not Seeking Employment	3.15%	5.09%



Graduate Follow-up Survey Responses FY2004 (Graduate Degrees)

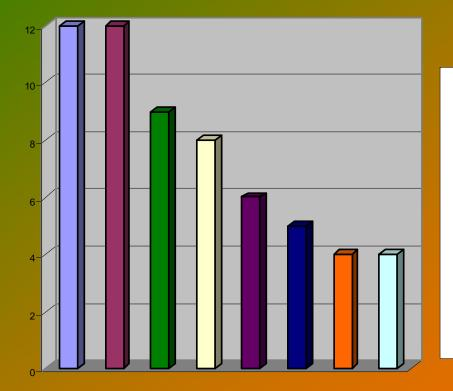


Employed Full-time
Employed Part-time
Military Service
□ Offers Pending
Not Seeking Employment
Still Seeking Employment
Continuing Education

	FY03	FY04
Total Graduate Responses	338	370
% Graduates Employed	53.55%	65.95%
% Graduates Continuing Education	10.36%	10.81%
% Graduates Still Seeking Employment	32.84%	19.19%
% Graduates Not Seeking Employment	2.66%	3.78%



FY2004 Top Employing Organizations



- Nortel Networks
- Self-employed
- Raytheon
- □ Texas Instruments Inc.
- Bank of America
- Dallas ISD
- The University of Texas at Dallas
- □ Cingular Wireless



FY2006 Strategic Initiatives

- Expand and nurture strategic partnerships with organizations recruiting UTD students
- Integrate the career development model into the curriculum through established strategic internal partnerships
- Expand the Student Employment Program in order to develop additional opportunities for students seeking part-time employment
- Emphasize quality customer service through process improvement, marketing efforts and staff development



FY2006 Budget Request Cooperative Education Budget Account 2-25003

	FY2005 Budget	FY2006 Status Quo Budget	FY2006 With 2% Increase*
Salaries	132,734	132,734	\$135,389
Wages	8,154	9,534	\$12,451
Fringe Benefits			\$0
Longevity Pay			\$0
M&O	1,380	0	\$0
Capital	0	0	\$0
Travel	3,600	3,600	\$3,600
Total	\$145,868	\$145,868	\$151,440

*Increase in salaries to accommodate a 2% projected merit pool

*Expand the number of student hires



FY2006 Budget Request

Career Services Student Fee Account 4-18317

	FY2005 Budget	FY2006 Status Quo Budget	FY2006 With Increases*
Salaries	471,326	471,326	\$480,753
Wages	15,000	15,000	\$30,000
Fringe Benefits	140,000	140,000	\$140,000
Longevity Pay	3,500	3,500	\$3,980
M&O	84,759	84,759	\$95,000
Capital	4,260	4,260	\$4,260
Travel	7000	7000	\$12,000
Total	\$725,845	\$725,845	\$765,993

*Student Fee Committee approved changes

***Peer Career Assistant Program**

*Computer upgrades

*Travel for employer outreach

